



An Analysis of Different Technology Scenarios for SLA Development and Sync Transport in NGNs

ITSF 2007 13th-15th November 2007

Christian Farrow B.Sc. (Hons) AMInstP MIET


Technical Services Manager

Chronos Technology Ltd

chris.farrow@chronos.co.uk









This presentation:

- Introduction are we there yet?
- Where we're going
- Where we are
- SLA development









"As carriers and suppliers strive to transition from today's legacy circuit paradigm to tomorrow's packet future, ..."






"As carriers and suppliers strive to transition from today's legacy circuit paradigm to tomorrow's packet future, ..."






- "As carriers and suppliers strive to transition from today's legacy circuit paradigm to tomorrow's packet future, ..."
- "...from a TDM circuit connection paradigm to an IP data connectionless model, ..."






- "As carriers and suppliers strive to transition from today's legacy circuit paradigm to tomorrow's packet future, ..."
- "...from a TDM circuit connection paradigm to an IP data connectionless model, ..."





- "As carriers and suppliers strive to transition from today's legacy circuit paradigm to tomorrow's packet future, ..."
- "...from a TDM circuit connection paradigm to an IP data connectionless model, ..."
- "... concept of connection-oriented packet networks... third mode of networking..."






The NGN Evolution - Evolved

- The Brave New World "PANS"
- New Services & Applications demand greater bandwidth/more efficient use of resources
- Timeslot alignment
- Time Aware Network Nodes
 - Enabling new network behaviours
- Hybrid Silicon NTP/PTP/SyncE
 - The NIC becomes Time/Frequency aware
 - ...combine with SETS/GNSS/LF
 - High Sensitivity GPS + 1µS + Network Assist






The Dilemma...

- Migration to a non-sync friendly transport
- Packet in the core and the access layer
- Lower cost but...
 - Newton's 3rd Law To every action there is an equal and opposite reaction
 - Sync transport compromised
- Evolving in-band sync transport solutions e.g. IEEE 1588, NTP, Proprietary (ACR).
- Work quite well, but not 100%. e.g. struggle with some PDV issues
 - Constraining or Engineering the network
- Is it acceptable to work (say) 99.99% of the time?






Technologies

- Inter-node Time & Timing transfer
 - Packet in the core network
 - SyncE, PTP
 - Packet in the access network
 - PTP & NTP
 - SHDSL
 - ACR
- Intra-node Time & Timing transfer
 - UTI
- Network Engineering
 - PBB-TE & T-MPLS
- Sources?
 - Cs, Rb, GNSS, LF, CSAC?






"Packet" in the core network

- SyncE may be available as a frequency reference
 - SDH-like same issues, timing loops etc.
- PTP (Core)
 - BC or TC @ every node
 - Effectively removes PDV
 - Nodes without PTP "assistance" introduce PDV
- NTP






Packet in the access network

- PTP
- NTP
- xDSL last mile
 - Could support PTP/NTP over IP to NTE
 - If supported, NTR could time E1/T1 from modem

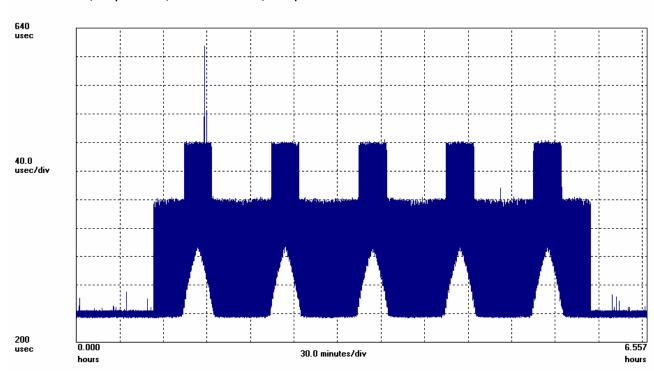





PTP & NTP

■ Typical PDV profile under ramp traffic loading

Symmetricom TimeMonitor Analyzer
Phase deviation in units of time; Fs=16.67 Hz; Fo=10.000000 MHz; 2007/07/16 08:10:36
XLi 1588 PDV Phase; Samples: 393407; UUID: 00A069012FB9; Initial phase offset: 238.195 usec

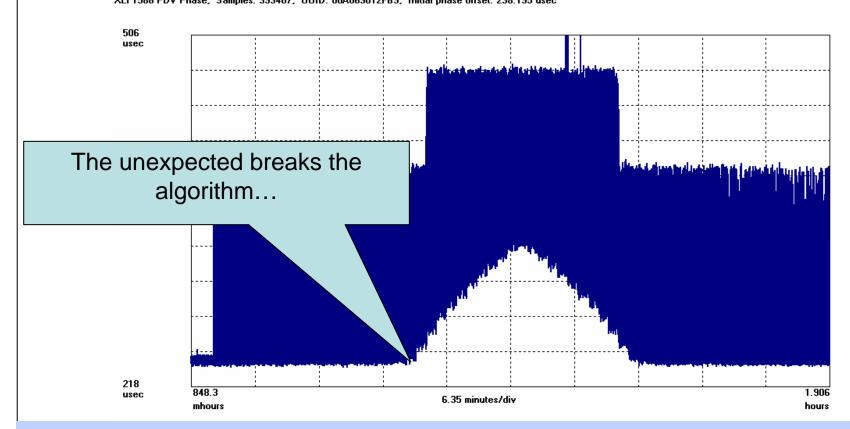







Zoomed in...

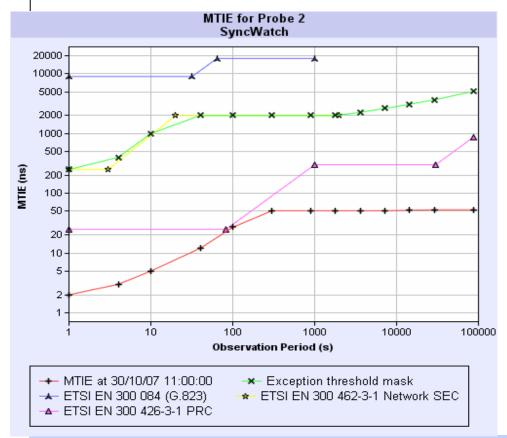
Symmetricom TimeMonitor Analyzer
Phase deviation in units of time; Fs=16.67 Hz; Fo=10.000000 MHz; 2007/07/16 08:10:36
XLi 1588 PDV Phase; Samples: 393407; UUID: 00A069012FB9; Initial phase offset: 238.195 usec

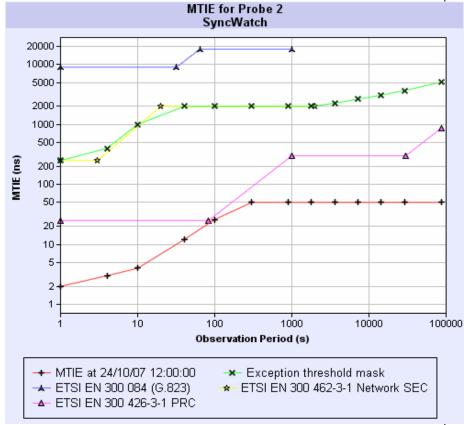







xDSL - SHDSL - "NTR"







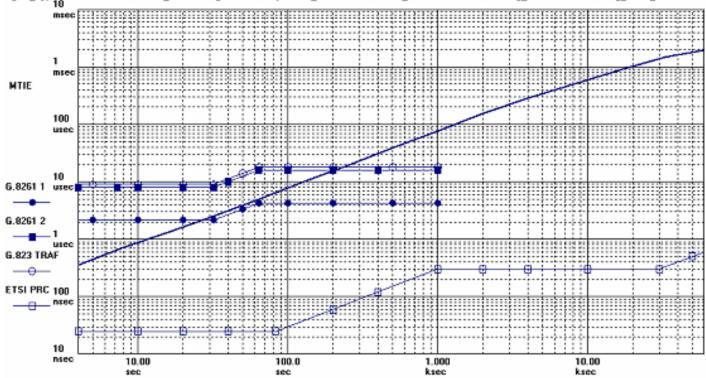


ACR - network overload


Symmetricom TimeMonitor Analyzer

MTIE; Fo=2.048 MHz; Fs=250.0 mHz; 2007/08/01 17:27:08

WM-11: Samples: 14941: Model: WM-11: Serial_Number: 855659: Software_Version: "V1.06 05 Feb 2003": Inputs: "75 0hm": Timebase: Rubidium: Outputs: "1.544 & 2.048 Data_Size: 14943: Data_Channel: "Memory Storage": Unit_X: s: Unit_Y: s: _000 0
Signal_Type: "2.048 Mbit/s"; Meas_Mode: "Regular TIE"; Operation_Mode: Local; Meas_Time: Continuous; Pacing_Time: "1.000 s"; Trig_Level_A: "-0.00 V"; Trig_Level_
10








UTI

- Dedicated out-of-band two-way timing signal
- Can utilise existing wiring (CAT3/ CAT5)
- Replaces existing SSU "send and pray" distribution
- Low cost client in NE






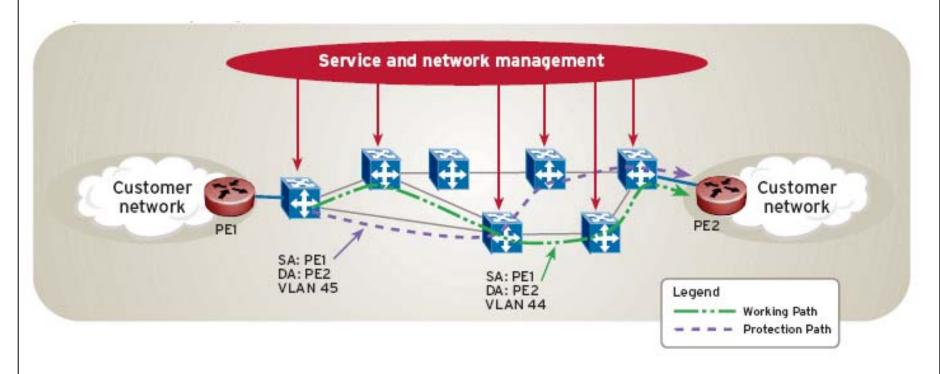
Traffic Engineering

- PBB-TE and T-MPLS
 - Both attempt to make Ethernet a connection oriented medium
 - Remove certain auto-learning mechanisms
 - Constrain the network path
 - Constrain the PDV
 - Bring predictability and trunks to the PSN






PBB-TE








Time and Timing at the edge - filtering

- Classic Base-Station technology
 - OCXO is probably there why not use it?
 - NTP/PTP PDV filtered by long loop time-constant
 - Base station manufacturers starting to integrate packet solutions (NTP/PTP) into "clock recovery" function.






Time & Timing at the edge - injection

- GNSS at every BTS
 - GPS/GLONASS/Galileo
 - Aids/Enables LBS
 - Aids Network efficiency in TDD systems
- Other off-air reference
 - LF transmissions eLORAN/MSF/DCF-77
- Small Form Factor Atomic references
 - Freq. only
 - Used with NTP/PTP






UTC at every node?

- Time as an enabler in the new network
- New SLA metrics
 - One-way packet delay
- New Support Paradigm
 - Fault/event tracking






SLA development

- Physically layer metrics
 - TIE/MTIE
 - TDEV
- Packet Layer metrics
 - PDV
 - PDF
 - microbursts
 - minTDEV






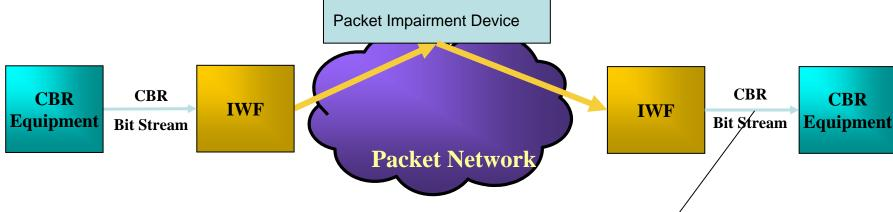
SLA Development

- Lab Testing
 - Provides bounds for Network Engineering Limits
- Live Trials
 - Tests these bounds for "real-world" effects
- Technology Deployment
 - With permanent SLA monitoring
 - Permanent PDV/MTIE monitoring
 - Integrate SLA monitoring into "business as usual"
 - 802.3ah/802.1ag/Y.1731
 - RFC4656/2544

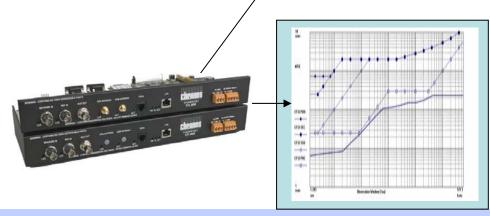





SLA development - CES



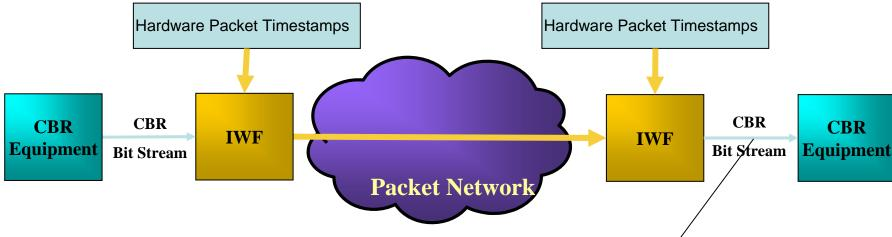
- Close coupled Packet Delay
 Variation and TIE/MTIE monitoring
- Bounding PDV on its associated MTIE/TDEV
- Application susceptibility



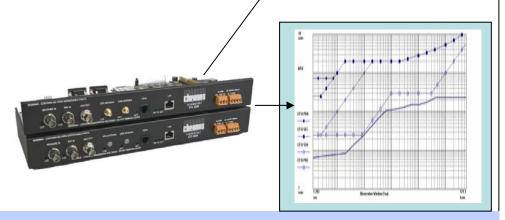





SLA development – NTP/PTP



- Close coupled Packet Delay Variation and TIE/MTIE monitoring
- Two-way PDV monitoring
- Application susceptibility








SLA basis

- MTIE/TDEV standards masks
 - Based on well-known, established Telecom Metrics
 - Measurements at the physical layer
- PDV/minTDEV new masks
 - Based on packet/IP metrics
 - One-way delay, Packet Delay measurements
- Application susceptibility
 - "test it 'til it breaks"
- ...a set of parameters that bound acceptability






Will applications work 100% of the time under stress?

- Will NGN sync transport deliver time and timing which will guarantee 100% availability?
- Consider....
 - Step changes in traffic loading
 - Asymmetrical networks
 - Dynamic architecture changes
- PBB-TE solves some of these for in-band sync
- Let's allow for some degradation
- What should we allow?
- How many sync anomalies per day (which are potentially traffic affecting) can we allow?






What is an Acceptable Availability %

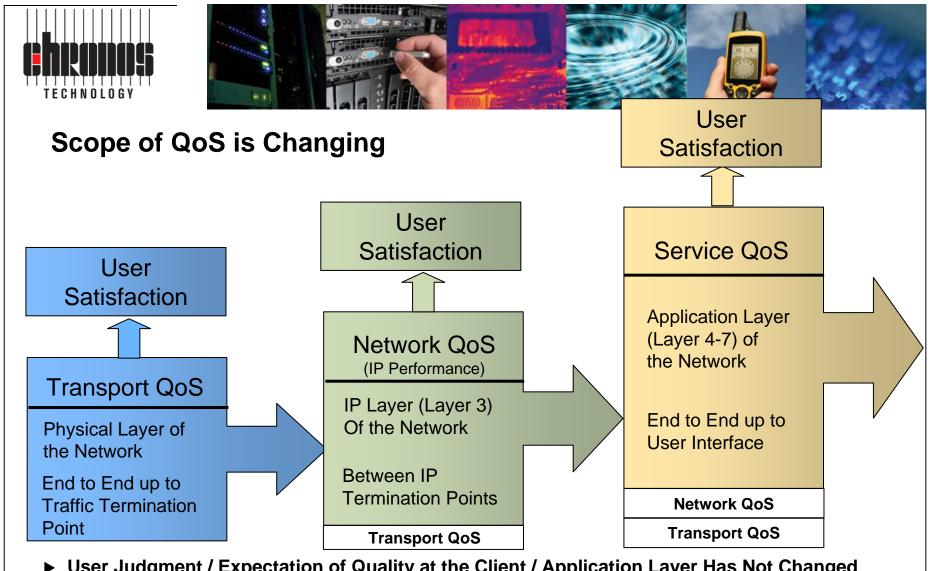
- Recent Network SLA by client on a global operator demanded six nines!
- 99.9999% Availability
- ~2.5 seconds per month per link!
- If 10000 links = 25000 seconds aggregated outage
- If they miss the target the fine is \$2.5m
- System X took more than 100 minutes to fully recover after a sync anomaly!






Synchronisation Availability Standard

- Sync anomaly may or may not impact service
- SAS defines an agreed MTIE between operator and client
- If MTIE exceeded during an observation window we treat this as an anomaly – MTIE Error
- MER Standard MTIE Error Rate Standard
- At WSTS 2005 Ian Wright proposed 15 minute observation windows
 - 1 MTIE error per 15 minutes?
 - 1 MTIE error per 24 hours (=96 windows)?
- BERT Bit Error Rate Tester
- MERT MTIE Error Rate Tester

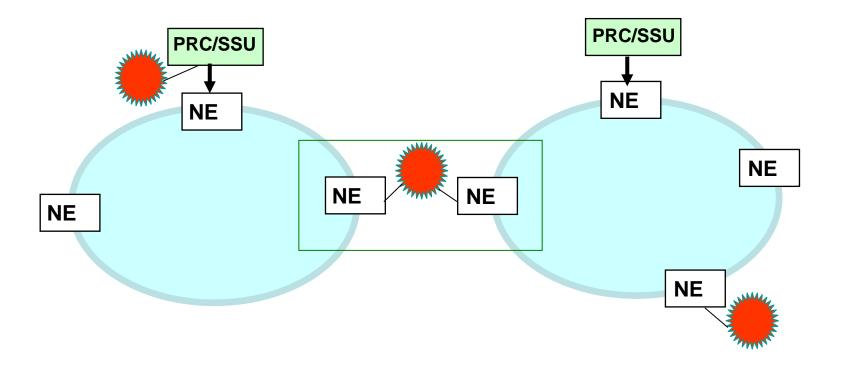


- User Judgment / Expectation of Quality at the Client / Application Layer Has Not Changed
- Underlying Technology, Systems and Terminals of Service Delivery Are Changing
- New Methods of Specifying, Signaling, Assuring and Measuring QoS / QoE Are Needed






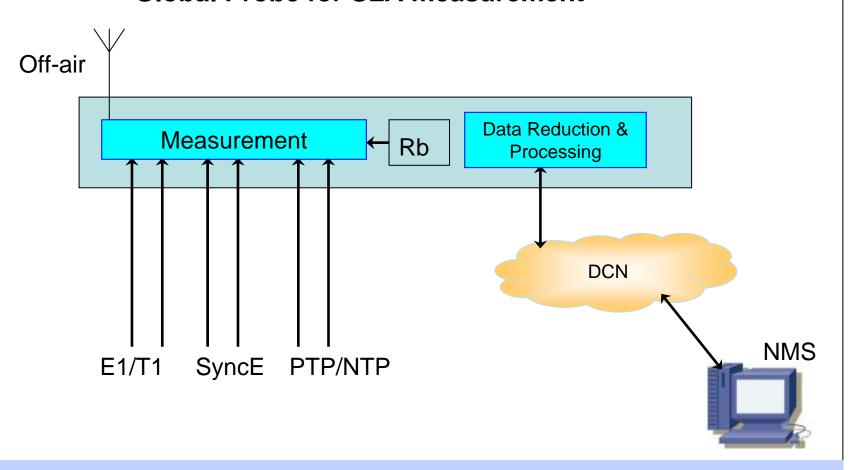
Probes to Build SLAs








Global Probe for SLA measurement








Summary

- Physical layer sync still offers the best guarantee of QoSync
 - SSU, SyncE, UTI
- Timing over Packet "ToP" NTP/PTP
 - Layer 2/3 with hardware assistance
 - Layer 3 with OCXO filter
- Adaptive
 - Need OCXO?
- Proliferation of PRS
 - More GNSS etc. at the edge
- Network Engineering
 - PBB-TE & T-MPLS assist ToP






Summary

- SLA development requires real-time and permanent measurement nodes and data processing/storage
- Measurement nodes either integrated into NEs (e.g. SSU, routers/switches with PDV monitoring) or standalone probes.





Thank You & Questions

Christian Farrow B.Sc. (Hons) AMInstP MIET
Technical Services Manager
Chronos Technology Ltd

Christian.farrow@chronos.co.uk www.chronos.co.uk www.syncwatch.com www.gps-world.biz